Cobb County School District 2023-2024

	- -						MATHEMA
	Advance	d Algebra Teach	ing & Learning Fra	mework			
	Semester 1			Sem	lester 2		
Unit 1 6 weeks	Unit 2 7 weeks	Unit 3 5 weeks	Unit 4 6 weeks	Unit 5 3 weeks	Unit 6 4 weeks	Unit 7 3 weeks	Unit 8 weeks
Descriptive and Inferential Statistics AA.DSR.2	Exponential and Logarithmic Functions AA.FGR.3	Radical Functions AA.FGR.4	Modeling Polynomial Functions AA.FGR.5	Investigating Linear Algebra and Matrices AA.PAR.6	Trigonometry and the Unit Circle AA.GSR.7	Rational Functions AA.FGR.8	Culminatir Capstone Unit
AA.DSR.2.1 (Randomization) AA.DSR.2.2 (Evaluate ethics, privacy, bias, and variables) AA.DSR.2.3 (Distributions and inferences from a random sample) AA.DSR.2.4 (Calculate and interpret z- scores) AA.DSR.2.5 (Empirical and z-scores) AA.DSR.2.6 (Using population simulations) AA.DSR.2.7 (Confidence intervals and reliability) AA.DSR.2.8 (Summarize and evaluate reports based on data)	AA.FGR.3.1 (Find the inverses of functions) AA.FGR.3.2 (Analyze, graph, and compare functions) AA.FGR.3.3 (Solve problems in context) AA.FGR.3.4 (Create exponential equations and use logarithmic to solve) AA.FGR.3.5 (Create and interpret logarithmic equations in one variable) AA.FGR.3.6 (Create, interpret, and solve exponential equations) AA.FGR.3.7 (Create, interpret, and solve logarithmic equations with 2 variables)	AA.FGR.4.1 (Expressions with radicals and rational exponents) AA.FGR.4.2 (Solve simple radical equations) AA.FGR.4.3 (Analyze and graph radical functions) AA.FGR.4.4 (Create and solve radical equations with one variable) AA.FGR.4.5 (Create and solve radical equations with 2 or more variables)	AA.FGR.5.1 (Quadratic regressions) AA.FGR.5.2 (Complex numbers and conjugates) AA.FGR.5.3 (Complex numbers and properties) AA.FGR.5.4 (Factor quadratics) AA.FGR.5.5 (Solve quadratic equations and inequalities) AA.FGR.5.6 (Solving quadratic & linear systems) AA.FGR.5.7 (Create & analyze quadratic equations) AA.FGR.5.8 (Fundamental Theorem of Algebra) AA.FGR.5.9 (Graphing with zeros) AA.FGR.5.10 (Factoring polynomials) AA.FGR.5.11 (Writing polynomial equations in standard form)	AA.PAR.6.1 (Matrices operations) AA.PAR.6.2 (Systems and matrices) AA.PAR.6.3 (Inverse of a matrix) AA.PAR.6.4 (Linear programming)	AA.GSR.7.1 (Trig ratios x, y, and r using the unit circle) AA.GSR.7.2 (Apply angle measures and coordinates of the unit circle)	AA.FGR.8.1 (Equivalent rational expressions) AA.FGR.8.2 (Operations of rational expressions) AA.FGR.8.3 (Graph rational functions) AA.FGR.8.4 (Create and solve rational equations)	All standards

0

Cobb County School District 2023-2024

	Advance		ing & Learning Fra	mework			
		B	LOCK	-			
Unit 1 3 weeks	Unit 2 3.5 weeks	Unit 3 2.5 weeks	Unit 4 3 weeks	Unit 5 1.5 weeks	Unit 6 2 weeks	Unit 7 1.5 weeks	Unit 8 1 week
Descriptive and Inferential Statistics AA.DSR.2	Exponential and Logarithmic Functions AA.FGR.3	Radical Functions AA.FGR.4	Modeling Polynomial Functions AA.FGR.5	Investigating Linear Algebra and Matrices AA.PAR.6	Trigonometry and the Unit Circle AA.GSR.7	Rational Functions AA.FGR.8	Culminatin Capstone Unit
AA.DSR.2.1 (Randomization) AA.DSR.2.2 (Evaluate ethics, privacy, bias, and variables) AA.DSR.2.3 (Distributions and inferences from a random sample) AA.DSR.2.4 (Calculate and interpret z- scores) AA.DSR.2.5 (Empirical and z-scores) AA.DSR.2.6 (Using population simulations) AA.DSR.2.7 (Confidence intervals and reliability) AA.DSR.2.8 (Summarize and evaluate reports based on data)	AA.FGR.3.1 (Find the inverses of functions) AA.FGR.3.2 (Analyze, graph, and compare functions) AA.FGR.3.3 (Solve problems in context) AA.FGR.3.4 (Create exponential equations and use logarithmic to solve) AA.FGR.3.5 (Create and interpret logarithmic equations in one variable) AA.FGR.3.6 (Create, interpret, and solve exponential equations) AA.FGR.3.7 (Create, interpret, and solve logarithmic equations with 2 variables)	AA.FGR.4.1 (Expressions with radicals and rational exponents) AA.FGR.4.2 (Solve simple radical equations) AA.FGR.4.3 (Analyze and graph radical functions) AA.FGR.4.4 (Create and solve radical equations with one variable) AA.FGR.4.5 (Create and solve radical equations with 2 or more variables)	AA.FGR.5.1 (Quadratic regressions) AA.FGR.5.2 (Complex numbers and conjugates) AA.FGR.5.3 (Complex numbers and properties) AA.FGR.5.4 (Factor quadratics) AA.FGR.5.5 (Solve quadratic equations and inequalities) AA.FGR.5.6 (Solving quadratic & linear systems) AA.FGR.5.7 (Create & analyze quadratic equations) AA.FGR.5.8 (Fundamental Theorem of Algebra) AA.FGR.5.9 (Graphing with zeros) AA.FGR.5.10 (Factoring polynomials) AA.FGR.5.11 (Writing polynomial equations in standard form)	AA.PAR.6.1 (Matrices operations) AA.PAR.6.2 (Systems and matrices) AA.PAR.6.3 (Inverse of a matrix) AA.PAR.6.4 (Linear programming)	AA.GSR.7.1 (Trig ratios x, y, and r using the unit circle) AA.GSR.7.2 (Apply angle measures and coordinates of the unit circle)	AA.FGR.8.1 (Equivalent rational expressions) AA.FGR.8.2 (Operations of rational expressions) AA.FGR.8.3 (Graph rational functions) AA.FGR.8.4 (Create and solve rational equations)	All standards.



GEORGIA'S K-12 MATHEMATICS STANDARDS 2021

Advanced Algebra (Algebra II): Concepts and Connections (HS Course 3)

MATHEMATICS KEY COMPETENCIES & COURSE STANDARDS WITH LEARNING OBJECTIVES IN PROGRESSION ORDER

Page 1 of 22 2021 Advanced Algebra: Concepts and Connections Standards Georgia Department of Education August 2021



GEORGIA'S K-12 MATHEMATICS STANDARDS 2021

Governor Kemp and Superintendent Woods are committed to the best set of academic standards for Georgia's students – laying a strong foundation of the fundamentals, ensuring age- and developmentally appropriate concepts and content, providing instructional supports to set our teachers up for success, protecting and affirming local control and flexibility regarding the use of mathematical strategies and methods, and preparing students for life. These Georgia-owned and Georgia-grown standards leverage the insight, expertise, experience, and efforts of thousands of Georgians to deliver the very best educational experience for Georgia's 1.7 million students.

In August 2019, Governor Brian Kemp and State School Superintendent Richard Woods announced the review and revision of Georgia's K-12 mathematics standards. Georgians have been engaged throughout the standards review and revision process through public surveys and working groups. In addition to educator working groups, surveys, and the Academic Review Committee, Governor Kemp announced a new way for Georgians to provide input on the standards: the Citizens Review Committee, a group composed of students, parents, business and community leaders, and concerned citizens from across the state. Together, these efforts were undertaken to ensure Georgians will have buy-in and faith in the process and product.

The Citizens Review Committee provided a charge and recommendations to the working groups of educators who came together to craft the standards, ensuring the result would be usable and friendly for parents and students in addition to educators. More than 14,000 Georgians participated in the state's public survey from July through September 2019, providing additional feedback for educators to review. The process of writing the standards involved more than 200 mathematics educators -- from beginning to veteran teachers, representing rural, suburban, and metro areas of our state.

Grade-level teams of mathematics teachers engaged in deep discussions; analyzed stakeholder feedback; reviewed every single standard, concept, and skill; and provided draft recommendations. To support fellow mathematics teachers, they also developed learning progressions to show when key concepts were introduced and how they progressed across grade levels, provided examples, and defined age/developmentally appropriate expectations.

These teachers reinforced that strategies and methods for solving mathematical problems are classroom decisions -- not state decisions -- and should be made with the best interest of the individual child in mind. These recommended revisions have been shared with the Academic Review Committee, which is composed of postsecondary partners, age/development experts, and business leaders, as well as the Citizens Review Committee, for final input and feedback.

Based on the recommendation of Superintendent Woods, the State Board of Education will vote to post the draft K-12 mathematics standards for public comment. Following public comment, the standards will be recommended for adoption, followed by a year of teacher training and professional learning prior to implementation.

Advanced Algebra: Concepts & Connections

Overview

This document contains a draft of Georgia's 2021 K-12 Mathematics Standards for the High School Advanced Algebra: Concepts and Connections Course, which is the third course in the high school course sequence.

The standards are organized into big ideas, course competencies/standards, and learning objectives/expectations. The grade level key competencies represent the standard expectation of learning for students in each grade level. The competencies/standards are each followed by more detailed learning objectives that further explain the expectations for learning in the specific grade levels.

New instructional supports are included, such as clarification of language and expectations, as well as detailed examples. These have been provided for teaching professionals and stakeholders through the Evidence of Student Learning Column that accompanies each learning objective.

Course Description:

Advanced Algebra: Concepts & Connections is the culminating course in a sequence of three high school courses designed to ensure career and college readiness. It is designed to prepare students for fourth course options relevant to their career pursuits. High school course content standards are listed by big ideas including Data and Statistical Reasoning, Probabilistic Reasoning, Functional and Graphical Reasoning, Patterning and Algebraic Reasoning, and Geometry Patterning and Spatial Reasoning.

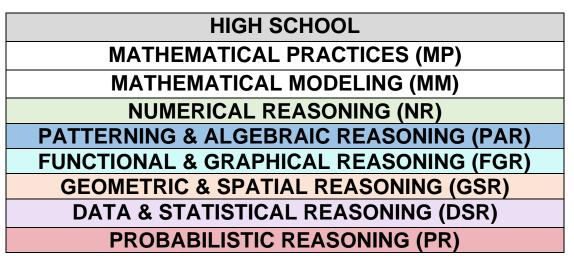
This course is designed as the third course in a three-course series. This course enhances students' geometric, algebraic, graphical, and probabilistic reasoning skills. Students will apply their algebraic and geometric reasoning skills to make sense of problems involving geometry, trigonometry, algebra, probability, and statistics. Students will continue to enhance their analytical geometry and reasoning skills when analyzing and applying a deep understanding of polynomial expressions, proofs, constructions, rigid motions and transformations, similarity, congruence, circles, right triangle trigonometry, geometric measurement, and conditional probability.

Prerequisite:

This course is designed for students who have successfully completed *Geometry: Concepts & Connections*.

Georgia's K-12 Mathematics Standards - 2021 Mathematics Big Ideas and Learning Progressions, High School

Mathematics Big Ideas, HS



The 8 Mathematical Practices and the Mathematical Modeling Framework are essential to the implementation of the content standards presented in this course. More details related to these concepts can be found in the links below and in the first two standards presented in this course:

Mathematical Practices

Mathematical Modeling Framework

Advanced Algebra: Concepts & Connections

The nine course standards listed below are the key content competencies students will be expected to master in this course. Additional clarity and details are provided through the classroom-level learning objectives and evidence of student learning details for each course standard found on subsequent pages of this document.

COURSE STANDARDS

AA.MP: Display perseverance and patience in problem-solving. Demonstrate skills and strategies needed to succeed in mathematics, including critical thinking, reasoning, and effective collaboration and expression. Seek help and apply feedback. Set and monitor goals.

AA.MM.1: Apply mathematics to real-life situations; model real-life phenomena using mathematics.

AA.DSR.2: Communicate descriptive and inferential statistics by collecting, critiquing, analyzing, and interpreting real-world data.

AA.FGR.3: Explore and analyze structures and patterns for exponential and logarithmic functions and use exponential and logarithmic expressions, equations, and functions to model real-life phenomena.

AA.FGR.4: Explore and analyze structures and patterns for radical functions and use radical expressions, equations, and functions to model real-life phenomena.

AA.FGR.5: Extend exploration of quadratic solutions to include real and non-real numbers and explore how these numbers behave under familiar operations and within real-world situations; create polynomial expressions, solve polynomial equations, graph polynomial functions, and model real-world phenomena.

AA.PAR.6: Represent data with matrices, perform mathematical operations, and solve systems of linear equations leading to real-world linear programming applications.

AA.GSR.7: Develop an introductory understanding of the unit circle; solve trigonometric equations using the unit circle.

AA.FGR.8: Analyze the behaviors of rational functions to model applicable, mathematical problems.

Advanced Algebra: Concepts & Connections

Expectations		ns; model real-life phenomena using mathematics. Evidence of Student Learning (not all inclusive; see Grade Level Overview for more details)			
AA.MM.1.1 Explain applicable, mathematical problems using a mathematical model.		 Fundamentals Students should be provided with opportunculturally relevant problems. Mathematically applicable problems are proplement of the problement of the provided with opportunction of the	nities to learn mathematics in the context of oblems presented in context where the context ally, and allows for students to make decisions		
AA.MM.1.2	Create mathematical models to explain phenomena that exist in the natural sciences, social sciences, liberal arts, fine and performing arts, and/or humanities contexts.	 Fundamentals Mathematically proficient students should be able to use the content learn to create a mathematical model to explain real-life phenomena. 		 Fundamentals Mathematically proficient students should be able to use the content learn to create a mathematical model to explain real-life phenomena. 	
AA.MM.1.3	Using abstract and quantitative reasoning, make decisions about information and data from a mathematical, applicable situation.	 Fundamentals Students should be able to: analyze functions, graphs, tables, and equations and make decisions about the real-life situations they describe based upon their understanding of mathematical functions. analyze statistical results to decide the best course of action or approach to a problem. 	 Example Given a rectangle with length = (x - 2) and width = (2x + 3), a student could discover and articulate that the area = (x - 2)(2x + 3) = 2x² - x - 6. From the student's understanding of parabolas, a student would know that the parabola that represents all possible areas of this rectangle opens upwards and that there is no maximum area possible for this rectangle. 		
AA.MM.1.4	Use various mathematical representations and structures to represent and solve real-life problems.	 Fundamentals Students should be able to generate models real-world phenomena in order to solve prot Students should be provided opportunities to 			

DATA & STATISTICAL REASONING – descriptive and inferential statistics

AA.DSR.2: Communicate descriptive and inferential statistics by collecting, critiquing, analyzing, and interpreting realworld data.

world data.	Expectations	Evidence of Student Learning
		(not all inclusive; see Grade Level Overview for more details)
AA.DSR.2.1	Recognize the purposes of and differences among sample surveys, experiments, and observational studies; explain how randomization relates to each. Distinguish between primary and secondary data and how it affects the types of conclusions that can be drawn.	 Strategies and Methods Students should be provided opportunities to collect data of their own design (primary) and/or use data that already exists (secondary). Students should be able to critique studies of different design types and explain how randomization relates to each style of investigation. Example Students might design and carry out a study with a recognition of error in the design of the study. Students might evaluate a research study and critique the investigative measures and/or conclusions drawn from the data.
AA.DSR.2.2	When collecting and considering data, critically evaluate ethics, privacy, potential bias, and confounding variables along with their implications for interpretation in answering a statistical investigative question. Implement strategies for organizing and preparing big data sets.	 Fundamentals Students should be able to question how data were collected, rationale for the study, positionality of the researcher, subjectivity of human decision making, etc. Students might be provided opportunities to search for data on the internet and prepare it by implementing strategies for dealing with messy data. Students might be provided opportunities to search for data on the internet and then provide a critical evaluation of the methods used to collect, organize and communicate to memorize definitions of types of bias.
AA.DSR.2.3	Distinguish between population distributions, sample data distributions, and sampling distributions. Use sample statistics to make inferences about population parameters based on a random sample from that population and to communicate conclusions using appropriate statistical language.	 Fundamentals Students should recognize that it is most often not feasible to study an entire population distribution. Therefore, students should have opportunities to explore representative samples from the population to make inferences concerning the population. Students should demonstrate understanding of how sampling distributions developed through simulation are used to describe the sample-to-sample variability of sample statistics. Students should summarize results from statistical analyses using appropriate statistical justifications that indicate an understanding of the statistics.

AA.DSR.2.4	Calculate and interpret z-scores as a	Fundamentals	Example
	measure of relative standing and as a method of standardizing units.	 Students should understand that z-sco are a statistical tool that allows someon to compare samples with differing units Students should have opportunities to z-scores to make decisions when analyzing real-world data. Students should understand that z-sco can be used with all distributions, regardless of shape. Students should use technology tools to calculate standard deviation when necessary to determine z-scores. 	 Students might compare performance on SAT versus ACT despite the different scoring scales by using z-scores.
AA.DSR.2.5	Given a normally distributed population, estimate percentages using the Empirical Rule, z-scores, and technology.	 Fundamentals Students should understand that there data sets for which such a procedure is not appropriate because it is not norma distributed. 	s tools such as calculators, spreadsheets,
AA.DSR.2.6	Model sample-to-sample variability in sampling distributions of a statistic using simulations taken from a given population.	 Fundamentals Students should be able to use simulations to decide if a specified mod accurately reflects real outcomes. Students should be able to consider th sample-to-sample variability by using statistics from repeated samples of the same size. 	e or a sample population to decide if a specified model accurately reflects real outcomes.
AA.DSR.2.7	Given a margin of error, develop and compare confidence intervals of different models to make conclusions about reliability.	 Students should be able to apply the margin of error to make conclusions about the reliability of statistical results. Students do not have to calculate the margin of Students do not have to calculate the margin of 	 s and Methods b and State of the second seco
AA.DSR.2.8	Summarize and evaluate reports based on data for appropriateness of study design, analysis methods, and statistical measures used.	 Fundamentals Students should be able to communicate reports. 	ate statistical information using written and oral

	xplore and analyze structures and pa expressions, equations, and function		•
	Expectations	Evidence of Student Learnin (not all inclusive; see Grade Level Overview for mo	
AA.FGR.3.1	Find the inverse of exponential and logarithmic functions using equations, tables, and graphs, limiting the domain of inverses where necessary to maintain functionality, and prove by composition or verify by inspection that	 Strategies and Methods To verify by inspection, students can compare graphs of two relations and show that one is the reflection of the other across the line y = x. To verify by inspection, students can show that one table or set of coordinates is the inverse of another because the y- 	 Terminology To prove by composition means to determine if f(g(x)) = g(f(x)) = x.
	one function is the inverse of another.	 values of the first are the x-values of the second and vice-versa. To verify by inspection, students can show that a series of operations upon input values of one function are opposite and reversed in order for a second function. Students should be able to prove by composition that two functions are inverses of each other. 	
AA.FGR.3.2	Analyze, graph, and compare exponential and logarithmic functions.	 Fundamentals Students should be able to graph and identify key features of functions, including domain, range, and x- and y-intercepts; ro asymptotes; interval(s) where the function is positive, and/or r behavior. Students should be able to calculate the average rate of chan including the estimated rate of change. Students should have opportunities to gain an intuitive sense graph or model as a result of changes to the various key feature 	oots, zeros, and solutions; legative; non-symmetry; end ge for a given interval, into what happens to the
AA.FGR.3.3	Use the definition of a logarithm, logarithmic properties, and the inverse relationship between exponential and logarithmic functions to solve problems in context.	 Fundamentals Students should be given opportunities to solve real-life, culture involving the use of the common logarithm and the natural log Students should be able to apply their knowledge of the invertexponential and logarithmic functions to solve real-life problem 	rally relevant problems arithm. se relationship between
AA.FGR.3.4	Create exponential equations and use logarithms to solve mathematical, applicable problems for which only one variable is unknown.	 involving exponential equations using the relationship with logarithmic functions to solve for the single unknown variable. Given pertinent information (e.g., ambient temperature and time), students should be e New 	can solve and interpret s that have one unknown such as: onential growth pound interest ton's Law of Cooling: = $T_S + (T_0 - T_S) e^{-kt}$

AA.FGR.3.5	Create and interpret logarithmic	Fundamentals	Example	
	equations in one variable and use them to solve problems.	Given pertinent information, students should be able to use logarithmic equations to solve real-life problems and interpret the solutions.	 Students can create and interpret equations involving pH, such as pH = log(H⁺), to define the acidity or alkalin of a substance. 	
AA.FGR.3.6	Create, interpret, and solve exponential equations to represent relationships between quantities and analyze the relationships numerically with tables, algebraically, and graphically.	 Fundamentals Students should be able to analyze what is happening in the relationships between quantities. Students should discuss the characteristics of exponential functions in context, including domain and range, zeros, intercepts, average rate of change, asymptote, and other relevant key features. Students should be able to solve real-life problems that can be modeled by exponential equations. Students should be encouraged to explore multiple solution pathways, which might include graphing with various tools, interpreting key features, and evaluating equations. 	of a substance. Examples • Students can create, interpret and solve equations that have two unknown variables, such as: • Half-Life • Exponential growth • Exponential decay • Compound interest • Newton's Law of Cooling: $T(t) = T_S + (T_0 - T_S) e^{-kt}$	
AA.FGR.3.7	Create, interpret, and solve logarithmic equations in two or more variables to represent relationships between quantities.	 Fundamentals Students should be able to analyze and interpret logarithmic equations presented in mathematical, applicable situations. Students should discuss the characteristics of logarithmic functions in context, including domain and range, zeros, intercepts, average rate of change, asymptote, and other relevant key features. Students should be able to solve problems that can be 		 Example Students are able to create and interpret equations involving logarithms such as the equation for the magnitude of an earthquakes M = log10 (I/S).

	Expectations		ce of Student Learning ee Grade Level Overview for more de	tails)
AA.FGR.4.1	Rewrite radical expressions as expressions with rational exponents. Extend the properties of integer exponents to rational exponents.	properties of integer exponen- • Students should be able to expressions with rational ex- • Students should be able to $\sqrt[x]{b^n} = (\sqrt[x]{b})^n = b^{\frac{n}{x}}$	convert back and forth between rac ponents. recognize that duct rule, quotient rule, and power r	lical expressions and
AA.FGR.4.2	Solve radical equations in one variable,	Fundamentals	Strategies and Methods	Example
	and give examples showing how extraneous solutions may arise.	 Students should be able to convert between radical expressions and expressions with rational exponents to solve equations. Students should understand how to use substitution to check answers to radical equations to ensure that solutions are not extraneous. 	 Students should have opportunities to use technology and tools to solve radical equations by graphing. Students should have opportunities to use technology and tools to explore and solve radical equations to strengthen conceptual understanding. 	• Given the volume of a sphere, students could determine the radius of the sphere by writing an equation for the radius, <i>r</i> , and solving for <i>r</i> .
AA.FGR.4.3	Analyze and graph radical functions.	 including: domain, range, ar where the function is increa minimum values, including e Students should be able to interval, including the estimation Students should be able to 	graph and identify key features of a nd x and y-intercepts; roots, zeros, sing, decreasing, positive, and/or n endpoint extrema; non-symmetry; e calculate the slope of average rate ated rate of change. relate the key features of a model (i ation which the model represents.	and solutions; intervals egative; maximum and end behavior. of change for a given
AA.FGR.4.4	Create, interpret and solve radical equations with one unknown value and use them to solve problems that model real-world situations.	 Fundamentals Students should be able to analyze and interpret radical equations presented in mathematical, applicable situations. 	 Strategies and Methods Students should have opportunities to use technology and tools to solve radical equations to 	 Example Students can create a radical equation using the distance formula, for

		 Students should discuss the characteristics of radical functions in context, including domain and range, zeros, intercepts, and other relevant key features. Students should be able to solve problems that can be modeled by radical equations. 	understa Students encoura multiple which m graphing tools, int features	en conceptual anding. s should be ged to explore solution pathways, ight include g with various repreting key , and evaluating equations.	which the distance and three of the four coordinate values are known, and one is unknown.
AA.FGR.4.5	Create, interpret, and solve radical equations in two or more variables to represent relationships between quantities.	Less time should be devoted to the mechanics of solving radical equations and more time should be devoted to building students' capacity for interpreting radical		problems invo in which two o	create and interpret lving radical equations f the variables are h as problems involving

FUNCTIONA	AL & GRAPHICAL REASONING – poly	nomial functions			
AA.FGR.5: E	Extend exploration of quadratic solut	tions to include real and non-real numbers and explore how these			
numbers be	numbers behave under familiar operations and within real-world situations; create polynomial expressions, solve				
polynomial equations, graph polynomial functions, and model real-world phenomena.					
Expectations Evidence of Student Learning					
	-	(not all inclusive; see Grade Level Overview for more details)			
AA.FGR.5.1	Graph and analyze quadratic functions in contextual situations and include analysis of data sets with regressions.	 Fundamentals As an introduction to polynomial functions, students should be able to use quadratic functions in standard, factored, and vertex forms to graph and identify key features in context in order to answer questions about real-life phenomena. Key features of quadratic functions should include x and y-intercepts, roots, zeros, and solutions; domain, range, and intervals where the function is increasing, decreasing, positive, and/or negative (using inequality and interval notations); vertex, extreme value, and axis of symmetry; end behavior, using technology where appropriate. Students should be able to calculate the slope of average rate of change for a given. 			

• •	Students should be able to calculate the slope of average rate of change for a given interval, including the estimated rate of change. Through contextual exploration, students should recognize that there are data sets for which a quadratic function is not the best model, and therefore, explore other types of polynomial regression. Analysis of data sets with regressions should be done informally with verbal descriptions and with the use of technology.
--------	------------------------------------------------------------------------------------------------------------------------------------------------------------------------------------------------------------------------------------------------------------------------------------------------------------------------------------------------------------------------------------------------------------------------------------------------------------------------------

AA.FGR.5.2 AA.FGR.5.3	Define complex numbers <i>i</i> such that $i^2 = -1$ and show that every complex number has the form $a + bi$ where a and b are real numbers and that the complex conjugate is $a - bi$. Use the relation $i^2 = -1$ and the commutative, associative, and distributive properties to add, subtract, and multiply complex numbers.	 Fundamentals Students should be able to identify the real part of a complex number and the imaginary part. Students should convert any power of the imaginary unit, <i>i</i>, to an equivalent form and identify the pattern that emerges. Students should have opportunities to identify the complex conjugate of any complex number and recognize that complex numbers always occur as pairs when they represent solutions to a polynomial function. Fundamentals Students should be provided opportunities to solve real-life problems that require the addition, subtraction, or multiplication of complex numbers. Division of complex numbers is beyond the scope of Advanced Algebra. 			
AA.FGR.5.4	Use the structure of an expression to factor quadratics.		<i>plication</i> nould include special-case quadra of two perfect squares.	atics such as perfect-squa	re trinomials and
AA.FGR.5.5	Write and solve quadratic equations and inequalities with real coefficients and use the solution to explain a mathematical, applicable situation.	Relevance and Application • Equations and inequalities presented in real-life, mathematical problems should include quadratics with complex solutions.	 Fundamentals In previous grades, students had opportunities to create and solve quadratic equations. Given a real-life scenario, students should be able to model the scenario using quadratic equations and inequalities in one variable. Given a quadratic equations and inequalities in one variable. Given a quadratic equation or inequality in one variable (model), students should be able to create a real-life scenario that matches the model. Students should be able to connect the solutions of quadratic equations and inequalities to the graph of the corresponding quadratic function and use these to solve real-life problems that can be 	 Strategies and Methods Students should be able to solve quadratic equations and inequalities fluently (flexibly, accurately, efficiently) by inspection, taking square roots, factoring, completing the square, and applying the quadratic formula, as appropriate to the initial form of the equation. Students should be provided opportunities to explore a variety of real-life problems modeled by 	 Example Students can create equations involving areas using unknown dimensions.

		 Students should be able to model real-life occurrences with quadratic equations or inequalities and use these to solve problems. modeled by quadratic equations and inequalities. 	equations and inequalities.	
AA.FGR.5.6	Solve systems of quadratic and linear functions to determine points of intersection.	 Fundamentals Students should be able to solve real-life problinear functions using algebraic techniques (brintersections of a parabola and a line. 		
AA.FGR.5.7	Create and analyze quadratic equations to represent relationships between quantities as a model for contextual situations.	 Fundamentals Students should be able to solve real-life probability quadratic equations and inequalities in two or Given a real-life scenario, students should be scenario using quadratic equations and inequality more variables. Given a quadratic equation or inequality in two (model), students should be able to create a real that matches the model. 	 blems modeled by more variables. able to model the palities in two or o or more variables 	xample Students can create equations involving projectile motion.
AA.FGR.5.8	Identify the number of zeros that exist for any polynomial based upon the greatest degree of the polynomial and the end behavior of the polynomial by observing the sign of the leading coefficient.	 Fundamentals Given a polynomial function, students should be able to apply the Fundamental Theorem of Algebra to describe the maximum number of times the function may cross the x-axis. Given a polynomial function, students should be able to tell if the left and right sides are increasing as x approaches negative and positive infinity based upon the sign of the leading coefficient and whether the greatest exponent is even or odd. Students should verify, using technology, if their predictions are correct for the number of zeros a polynomial has. When there are fewer zeros than the highest exponent led them to expect, students should understand 	Example • Given the polynomial function $f(x) = -2x^5 - 4x^4 + x^3 - 6x^2 + 9x + 4$, students should be able to say that there are five or fewer real zeros, and that as x approaches negative infinity, f(x) approaches infinity, and as x approaches infinity, $f(x)$ approaches negative infinity. Using technology, students should be able to verify the number of zeroes and/or complex solutions of this polynomial.	

		that this is because there are complex solutions.Students should understand that comple solutions always occur in pairs.	x
AA.FGR.5.9	Identify zeros of polynomial functions using technology or pre-factored polynomials and use the zeros to construct a graph of the function defined by the polynomial function. Analyze identify key features of these polynomial functions.	 Fundamentals Students should be able to graph and identify key features of polynomial functions to include x and y-intercepts, roots of multiplicity, zeros, and solutions; domain, range, and intervals where the function is increasing, decreasing, positive, and/or negative (using inequality and interval notations); vertex, extreme value, and axis of symmetry; end behavior, using technology where appropriate. Students are not expected to graph polynomial functions presented in standard form, by hand. Students should be able to identify key features of a polynomial equation to create a rough sketch of a graph, by hand. When presented a polynomial function in standard form, students should be able to use technology to graph the function and identify key features, including the zeros of the function. 	
AA.FGR.5.10	Use the structure of an expression to factor polynomials, including the sum of cubes, the difference of cubes, and higher-order polynomials that may be expressed as a quadratic within a quadratic.	 Fundamentals Students should be able to rewrite polynomial expressions in various equivalent forms, based on the context of the problem. 	Example • $x^4 - y^4 = (x^2)^2 - (y^2)^2 = (x^2 + y^2)(x^2 - y^2) = (x^2 + y^2)(x + y)(x - y).$
AA.FGR.5.11	Using all the zeros of a polynomial function, list all the factors and multiply to write a multiple of the polynomial function in standard form.	 Fundamentals Students should be able to analyze a graph of a polynomial to identify where multiplicity exists due to a local maximum or minimum value that is situated on the x-axis and recognize that repeating that factor may be necessary. Student should note that multiplying factors to write a polynomial generates one of many possibly polynomials with the same zeros, because the leading coefficient of a polynomial is not evident from factor alone. 	 Example Given the solutions of -2, 4, and 5 with a multiplicity of 2, students would be asked to write an equation that represents a multiple of the polynomial, <i>f(x)</i>, in standard form. The number of possible equations is endless, but answers could include: (x+2)(x-4)(x-5)(x-5) = x⁴ - 12x³ + 29x² + 30x - 200, and 2(x+2)(x-4)(x-5)(x-5) = 2x⁴ - 24x³ + 58x² + 60x - 400

to real-world linear programming applications. Expectations		Evidence of Student Learning (not all inclusive; see Grade Level Overview for more details)		
AA.PAR.6.1	Use matrices to represent data, and perform mathematical operations with matrices and scalars, demonstrating that some properties of real numbers hold for matrices, but that others do not.	 Fundamentals This is the first formal reference to matrices in the K-12 mathematics standards progression. Students should be able to perform operations with matrices that include the identity matrix and the zero matrix. Students should recognize that matrix multiplication is not commutative. 	 Strategies and Methods Students should be able to calculate the following matrix operations without the use of technology: scalar multiplication, addition, subtraction, multiplication of 2x2 matrices, calculate the determinant of a 2x2 matrix, and the inverse of an invertible 2x2 matrix. Student should have opportunities to utilize technology to perform the same calculations with matrices of greater dimension. Students may use technology in calculations with matrices of greater dimension than 2x2. 	
AA.PAR.6.2	Rewrite a system of linear equations using a matrix representation.	 Relevance and Application A system of linear equations in stand form can be represented as an equat of a coefficient matrix multiplied by a variable matrix, equal to a constant matrix. 		
AA.PAR.6.3	Use the inverse of an invertible matrix to solve systems of linear equations.	 Relevance and Application Students may use technology for matrices of dimension 2 x 2 or higher to calculate the inverse of an invertible matrix. 		
AA.PAR.6.4	Utilize linear programming to represent constraints by equations or inequalities, and by systems of equations and/or inequalities, and interpret data points as solutions or non-solutions under the established constraints in real-world problems.	 Relevance and Application Food and Agriculture, Engineering, a 	nd Manufacturing optimization problems would be a. Other contexts may be used, as well.	

	GEOMETRIC & SPATIAL REASONING – Trigonometry and the Unit Circle			
AA.GSR.7: Develop an introductory understanding of the unit circle; solve trigonometric equations using the unit circle.				
Expectations		Evidence of Student Learning		
		(not all inclusive; see Grade Level Overview for more details)		
AA.GSR.7.1	Define the three basic trigonometric ratios in terms of x, y, and r using the unit circle centered at the origin of the coordinate plane.	 Fundamentals This learning objective is applicable to all four quadrants of the unit circle. Students should connect the parts of the right triangle in the first quadrant to the corresponding parts of the unit circle where the hypotenuse is the radius, the adjacent side is x, and the opposite side is y. Students should be able to articulate the pattern associated with angle measures in all four quadrants of the unit circle, e.g., 150° as 180°-30°, 210° as 180°+30°, 330° as 360°-30°, etc. Students should explore, interpret, and use radian measures based on conversions from degree measures, such as 150°, 210°, etc., and articulate the patterns associates with those radian measures, including the connection of ^{5π}/₆ ≈ 2.617 radius units measured along the arc length of the circle. Through explorations, students develop an understanding that a unit circle has a radius equal to 1. This learning objective is limited to angle measures of 30° (^π/₆), 45° (^π/₄) and 60° (^π/₃), and their associated reflected angles within one counterclockwise revolution of the unit circle. 		
AA.GSR.7.2	Apply understanding of the angle measures and coordinates of the unit circle to solve practical, real-life problems involving trigonometric equations.	 Fundamentals This learning objective is limited to special right triangles with angle measures 30° (π/6), 45° (π/4), and 60° (π/3) and their associated reflected angles within one counterclockwise revolution of the unit circle. Relevance and Application Students should find exact values from the unit circle to solve contextual problems such as a Ferris Wheel Rider's height above ground during a one revolution ride. Students should have the opportunity to solve in situations like: If the tide height at a marina is modeled by y = 3cos(t) + 5.5 with y measured in feet and t measured in hours, at what time is the tide a height of 4 feet. 		

AA. ON. O. 7		onal functions to model applicable, math	
Expectations		Evidence of Student Learning (not all inclusive; see Grade Level Overview for more details)	
AA.FGR.8.2	Add, subtract, multiply and divide rational expressions, including problems in context and express rational expressions in irreducible form.	 Fundamentals Limit operations with rational expressions to those that would occur within the context of real-life problems, e.g., uniform motion, work, mixtures. Limit division to factorable expressions for which no remainder exists. 	Example • Mary spent the first 120 miles of her road trip in traffic. When the traffic cleared, she was able to drive twice as fast for the remaining 300 miles. Write an expression that represents the total time she drove in terms of her known distance and unknown rates. $\frac{120}{x} + \frac{300}{2x} = \frac{120}{x} + \frac{150}{x} = \frac{270}{x}$
AA.FGR.8.3	Graph rational functions, identifying key characteristics.	 Fundamentals Students should be given graphs, or use technology to generate their own graphs, to identify characteristics of rational functions. Students should be able to use technology to graph and identify key features of rational functions, to include x and y-intercepts, roots of multiplicity, zeros, and solutions; domain, range, and intervals where the function is increasing, decreasing, positive, and/or negative (using inequality and interval notations); vertex, extreme value, and axis of symmetry; end behavior, using technology where appropriate. 	
AA.FGR.8.4	Solve simple rational equations in one variable, and give examples showing how extraneous solutions may arise.	 Fundamentals Limit solving rational equations to those that would occur within the context of real-world problems, e.g., uniform motion, work, mixtures. Students should be able to check for extraneous solutions. 	rategies and MethodsStudents should be encouraged to use technology and tools to solve rational equations in order to enhance conceptual understanding.Less time should be devoted to the mechanics of solving rational equations and more time should be devoted to building students capacity for interpreting rational functions within context.

ESSENTIAL INSTRUCTIONAL GUIDANCE

Page **19** of **22** 2021 Advanced Algebra: Concepts and Connections Standards Georgia Department of Education August 2021

MATHEMATICAL PRACTICES

The Mathematical Practices describe the reasoning behaviors students should develop as they build an understanding of mathematics – the "habits of mind" that help students become mathematical thinkers. There are eight standards, which apply to all grade levels and conceptual categories.

These mathematical practices describe how students should engage with the mathematics content for their grade level. Developing these habits of mind builds students' capacity to become mathematical thinkers. These practices can be applied individually or together in mathematics lessons, and no particular order is required. In well-designed lessons, there are often two or more Standards for Mathematical Practice present.

Mathematical Practices

AA.MP: Display perseverance and patience in problem-solving. Demonstrate skills and strategies needed to succeed in mathematics, including critical thinking, reasoning, and effective collaboration and expression. Seek help and apply feedback. Set and monitor goals.

monitor goals.		
Code	Expectation	
AA.MP.1	Make sense of problems and persevere in solving them.	
AA.MP.2	Reason abstractly and quantitatively.	
AA.MP.3	Construct viable arguments and critique the reasoning of others.	
AA.MP.4	Model with mathematics.	
AA.MP.5	Use appropriate tools strategically.	
AA.MP.6	Attend to precision.	
AA.MP.7	Look for and make use of structure.	
AA.MP.8	Look for and express regularity in repeated reasoning.	

MATHEMATICAL MODELING

Teaching students to model with mathematics is engaging, builds confidence and competence, and gives students the opportunity to collaborate and make sense of the world around them, the main reason for doing mathematics. For these reasons, mathematical modeling should be incorporated at every level of a student's education. This is important not only to develop a deep understanding of mathematics itself, but more importantly to give students the tools they need to make sense of the world around them. Students who engage in mathematical modeling will not only be prepared for their chosen career but will also learn to make informed daily life decisions based on data and the models they create.

The diagram below is a mathematical modeling framework depicting a cycle of how students can engage in mathematical modeling when solving a real-life problem or task.

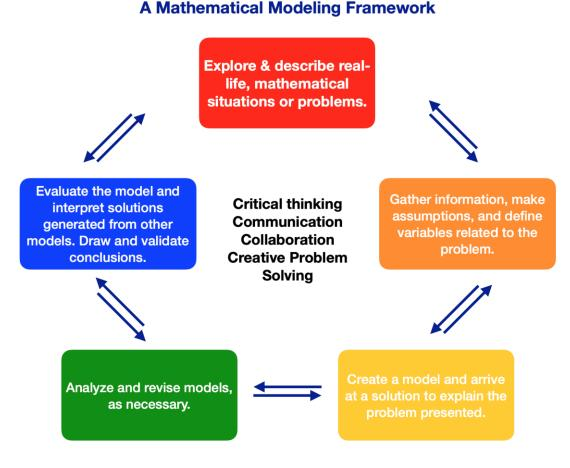


Image adapted from: Suh, Matson, Seshaiyer, 2017

Page **21** of **22** 2021 Advanced Algebra: Concepts and Connections Standards Georgia Department of Education August 2021

FRAMEWORK FOR STATISTICAL REASONING

Statistical reasoning is important for learners to engage as citizens and professionals in a world that continues to change and evolve. Humans are naturally curious beings and statistics is a language that can be used to better answer questions about personal choices and/or make sense of naturally occurring phenomena. Statistics is a way to ask questions, explore, and make sense of the world around us.

The Framework for Statistical Reasoning should be used in all grade levels and courses to guide learners through the sense-making process, ultimately leading to the goal of statistical literacy in all grade levels and courses. Reasoning with statistics provides a context that necessitates the learning and application of a variety of mathematical concepts.

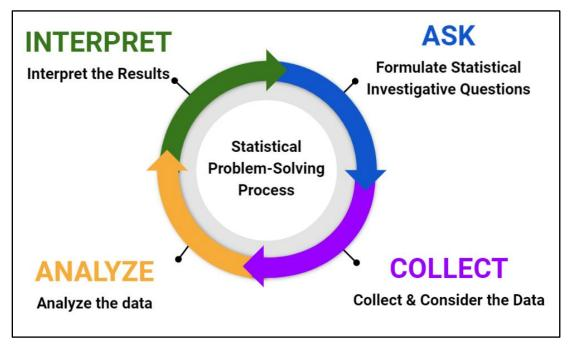


Figure 1: Georgia Framework for Statistical Reasoning

The following four-step statistical problem-solving process can be used throughout each grade level and course to help learners develop a solid foundation in statistical reasoning and literacy:

I. Formulate Statistical Investigative Questions

Ask questions that anticipate variability.

II. Collect & Consider the Data

Ensure that data collection designs acknowledge variability.

III. Analyze the Data

Make sense of data and communicate what the data mean using pictures (graphs) and words. Give an accounting of variability, as appropriate.

IV. Interpret the Results

Answer statistical investigative questions based on the collected data.

Page 22 of 22 2021 Advanced Algebra: Concepts and Connections Standards Georgia Department of Education August 2021